Cumbr

Editor: Val Sullivan, Brackenwray Farm, Kinniside, Cleator, Cumbria, CA23 3AG Telephone: 01946 862604, e-mail:brackenwray@aol.com

(Views expressed in this newsletter are those of the editor and do not necessarily represent those of the CBKA)

New Issue no: 9 Date: Sept 2010

Cancelled : Cockermouth Convention

Sadly, due to unforeseen circumstances the Cockermouth Convention scheduled for October 2nd at Braithwaite Hall will not take place this year. It is hoped that this most enjoyable of events will be staged next year.

BANKHEAD BEE SUPPLIES

For all your Beekeeping Requirements Bankhead Farm, Newby East, Carlisle, CA4

Telephone:01228 573289 Your local agent for Thorne and Sherriff

Letter to the Editor:

I've been meaning to sit down & write this for a few weeks In the May edition, you had a piece headed "Food for bees in May & June" and then a sub-category "Field Beans" in which you said "not found in Cumbria but an important crop North of the Border".

This year, I think for the first time, there were two fields of Field Bean just west of Penrith, adjacent to the Gillwilly Industrial Estate. Also, there was a field of OSR a matter of yards away. You are correct in highlighting OSR and FB as these are both important nectar sources BUT it does mean that beekeepers must have strong hives if they are to take full advantage of these

Working on the premise that the bees have come through the winter months in a reasonable condition, in my humble opinion, beekeepers should feed a weak sugar syrup (see Hooper for recipe). Also, I feed a patty of pollen-substitute to each hive. With the hives full of bees, when the OSR and FB are in flower, beekeepers stand a reasonable chance of obtaining a good honey crop.

Doug Baird

I purchased FeedBee Pollen Substitute from Paynes Southdown Bee Farms Ltd. (email sales@paynesbeefarm.com).

Branches and Secretaries

The Cumbria Beekeepers Association currently has five branches, whose contact

details are:

Carlisle Walter McPhee Low Buildings Castlesteads Brampton CA8 2AX 016977 41530

Cockermouth

Bill Mackereth 6 Whiteside Avenue Cockermouth CA13 9AR 01900 825188

Keswick Sandra Wallace Spooney Green Keswick CA12 4PJ 017687 72601

Penrith

Joy Rich Holly House Newbiggin Penrith CA11 0HT 017684 83910

Whitehaven

Val Sullivan Brackenwray Farm Kinniside Cleator CA23 3AG 01946 862604 brackenwray@aol.com

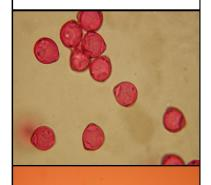
Other Associations


Kendal and South Westmorland Peter Llewellyn 1 Greenside House Hincaster. Milnthorpe, LA7 7NA 01539 562369 pdwllewellyn@yahoo.co.uk

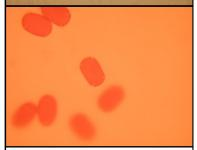
David Walmsley 36 Oxenholme Road Kendal diwalmslev@hotmail.co.uk

A selection of slides of pollen from the W&D Pollen Day.

If you are interested in Palynology contact the Editor for details of a course in 2011.







And this edition's mystery picture:



Annual Cumbria Beekeepers Honey Show and Conference

Threlkeld Village Hall Saturday November 13th

Speakers

John Crouch "Honey Cookery" with Demonstration and tasting. Morning: Margaret Thomas "Queen rearing for the small scale beekeeper" Afternoon:

Doors will open at 10.00 Exhibits to be staged before the first speaker. Full details will be circulated to Branches by Stephen Barnes Sec to CBKA

Pollen Microscopy Day (or My, doesn't that sound scary science?) Sunday 8 August 2010

My first apiary visit happened to be to Dominic Rhodes' garden at St Bees. No sooner had we arrived than we were summoned to his next door neighbour's to collect a swarm of his bees from their apple tree. "They always swarm there," Dominic said, as he led us through the neighbour's house, collected the swarm, and continued the visit! To a complete beginner, this was little short of a miraculous revelation of theory-into-practice.

So it was no surprise to me later to realize that Dominic's skills are indeed, amazing, and the Pollen Microscopy course he presented to 20 beekeepers from across Cumbria was wonderful.

Being an Arts graduate from the 60s, my scientific knowledge has been very rote learnt theory, though I was aware of what basic microscopy entailed and from observation of my bees, I was aware that pollen came in different colours. But, wow! From the minute we walked into Lamplugh Village Hall, it was all an astonishing revelation. As we had our precourse coffee, a series of images of different pollen cells cycled through on the computer. Different sizes, crazy shapes, different colours (though I quickly learnt that the colour on the slides is from the gel which fixes the pollen on the slide).

Dominic began by explaining the basic pollen structure with the wonderfully-named parts of the pollen cells, which in the afternoon practical session, we would see for ourselves on the slides we made! We learnt that hazel (Corylus) is the standard for measuring the size of pollen. We learnt the 8 pollen grain features, as identified and classified by Rex Sawyer in his book.

After a break, Val explained, clearly, carefully and reassuringly, how to prepare slides – though later on I didn't find it as straightforward as it had looked when she did it! Another, more detailed session on pollen recognition by Dominic followed, with fascinating information on the applications of pollen microscopy in archaeology and forensics.

In the afternoon we worked in groups of 3 or 4 choosing different flowers from which to prepare our own slides and examine them under the microscopes. This was really exciting, and the Hall was full of eager students. Gosh, this must be what school Science lessons are like, I thought. Why did I spend all those years teaching English?

After re-visiting the pollen recognition standards, with our understanding now enhanced by our own experiences, Dominic took us through a whistle-stop tour of microscopes, computer-imaging, incredible levels of magnification, which was again fascinating. He also gave helpful advice on buying a microscope if we wished to continue our new-found atudies.

On behalf of everyone on the course, I can only reiterate, at least x 400, my absolute admiration and thanks to Dominic for giving us such an amazing day. Thanks too, to Val, for the organization and smooth running of the day - and the cake! And to those of you who weren't there this time, don't miss the next one - it really isn't scary Science!

L.Walby.

Richard & Anne Kenyon **Burnsmead Farm** Little Urswick, Ulverston

Tel 01229 869363

A hive for all your Apiary equipment Agents for Thorne

Beekeeping and Pottery Workshops for Beginners 2011 **Beekeeping in France**

Your first Hive without stress Come and play with clay: free your creativity

The course will be split between the hives and time in the pottery

> In a beautiful setting for relaxation ad having fun Small groups

The course will be run in English if all the participants speak

Calendar for 2011

From April9 to 15

May 14 to 20

July 9 to 15

August 13 to 19

September 3 to 9

We have been professional beekeepers for 25 years Friendly bees!

Contact:

D

Ralph Campbell and Evelyne Pensa La Miellerie des Chardons Bleus 26400 Beaufort sur Gervanne Parc du Vercors FRANCE Tel: 04 75 76 45 61 chardons-bleus@wanadoo.fr For further information:

www.lamielleriedeschardonsbleus.com Or Ring Rob Mc Garvie Tel:017687 78300

Pennine Bee Supplies

Agents for Thorne. Honey jars at competitive prices Reasonable price paid for surplus honey (in plastic buckets)

Stoney Lane, Galgate, Lancaster, LA2 0OY

Llew Patch would like to thank all those friends whose greetings and good wishes ensured that his recent 100th birthday celebrations were both enjoyable and memorable.

Beehivemaker

Beehives made to order at our joinery 90 Ennerdale Avenue, Botcherby, Carlisle, CA1 2TR Beehivemaker.co.uk

Tel 078304 32014